# **Technical Datasheet**

## LC60W Lamella Clarifier



### **Product Overview**

The GAP Lamella Clarifier is a compact and cost-effective treatment solution that maximises solid/liquid separation within an innovative, modular design.

Perfect for temporary treatment, this mobile system excels in superior solids removal and sludge storage.

Featuring a double launder configuration for optimal hydraulic uniformity, the closely stacked lamella plates enable rapid settling of fine particles, leading to exceptional treated water clarity.

This comprehensive packaged solution also includes an automatic, hands-free sludge extraction system, minimising user interaction and simplifying operation.

## **Key Features**

#### Compact

Engineered to maximise performance, providing a highly efficient treatment system with a minimal footprint.

#### Modular

Designed for rapid deployment, with integrated lifting capabilities for ultimate mobility.

#### Hydraulics

Featuring double launder configuration, promoting uniform distribution and enhancing separation.

#### Automatic

Enjoy hassle-free operation, requiring minimal user intervention allowing you to focus on other critical tasks.

#### Sludge

Powerful sludge extraction pump and rake drive assembly to manage sludge accumulation.

#### Height


Water level adjustment up to 0.9m provides greater flexibility to accommodate site conditions.

#### Access

Our top mounted high-level platform offers convenient access for maintenance and monitoring.

#### Control

Intuitive touch-screen interface provides comprehensive functionality and operational customisation.



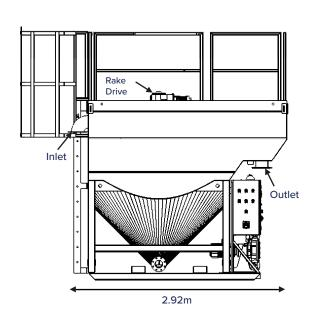


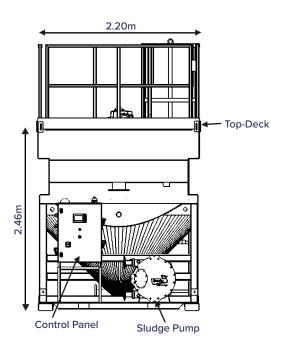
## **Technical Data**

TECHNICAL SPECIFICATIONS		
GAP Code	EPSW002	
Model	LC60W Lamella Clarifier	
Dimensions (L x W x H)	2.92 x 2.20 x 2.46 (metres)	
Operating Water Level	2325mm	
Empty Weight	3300kg	
Operating Weight	12400kg	

PROCESS	
Typical Flowrate	12.5l/s (43m³/h)
Maximum Flowrate	16.6l/s (60m³/h)
Settlement Area	40m <sup>2</sup>
Sludge Capacity	1000L

CONNECTIONS		
Inlet Port	6" Female Bauer	
Outlet Port	6" Male Bauer	
Sludge Port	2" Male Bauer	
Panel Supply	415V 16A 5-Pin	





Additional extras (sludge pump, rake, top deck and controller) hired under separate rates under combined package.



Scan to view our Environmental Services range