



## The Boominator Spraying System














The Greenkeeper's 'Must Have' accessory for this season, that will help keep the course in tip-top condition. This compact, lightweight water bowser is simple to use and ideal for those previously less accessible parts of the course.

CALL ONE OUR FRIENDLY SALES TEAM TODAY ON 01706 655131



THIS 1100 LITHE PLASTIC WATER BOWSER COMES COMPLETE WITH A BOOMINATOR SPRAYING SYSTEM, 1" HONDA PETROL PUMP, AND SPRAY GUN. IDEAL FOR WATERING THE GREENS, DAMPING DOWN QUARRIES, RACECOURSES ETC AND IN ANY SITUATION WHERE DUST SUPPRESSION OR WATERING IS REQUIRED.

FERTILISER'S CAN BE USED WITH THIS BOWSER. PLASTIC BOWSERS ARE AVAILABLE IN: BLUE, GREEN, RED OR YELLOW.

These durable impact resistant polythene tanks are Water Council Approved for drinking water and have internal anti-surge baffles for ease of towing on the highway.

The units have a lockable tamper proof lid, covering the 400mm diameter access hatch, which incorporates the filler point and vent. The polythene tank is mounted on a galvanised chassis unit, manufactured from Rolled Hollow Section, fitted with a single leaf-spring suspension axle. The unit is manufactured to full highway

specification, with overrun and lockable parking brakes and two 185 x 14" x 8 ply wheels and tyres will be fitted, underneath plastic mudguards.

The hydraulically damped towing unit will be supplied with an eye or ball hitch (to suit your towing vehicle) with telescopic jockey wheel, and a prop stand will be fitted to the rear of the unit.

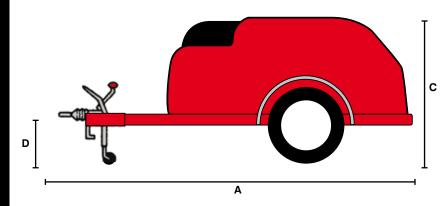
Our standard lighting board will be fitted, wired through the chassis and connected to an international 7 pin plug.

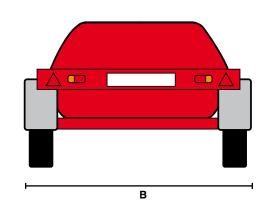


The bowsers can also be supplied as a 'site' model. This model is designed specifically for off-road use, and will be fitted with an unbraked axle. No suspension mudguards or brakes will be supplied.

These bowsers are easily

These bowsers are easily manoeuvrable and ideal for towing, and can lend themselves to many uses where water is required. Information on various types of pump is available on request.





Model	Approximate Unladen Weight	Approximate Laden Weight	A	В	С	D
Plastic Ref: MH1000P 1000 Litre Highway Model	305KG	1305KG	2825mm	1530mm	1280mm	530mm
Plastic Ref: MS1000P 1000 Litre Site Model	265KG	1265KG	2685mm	1420mm	1230mm	460mm



## **Bowser Supply Ltd**

Unit 8 Shawclough Industrial Estate Rochdale - Lancashire - OL12 6ND Tel: 01706 655131 - Fax: 01706 655135

E mail: enquiries@bowsersupply.com - www.bowsersupply.com

